## **Supporting Students in Temporary Housing:**



## Data Collection and Reporting\* \*in Rest of State, not NYC



Presented by: NYS-TEACHS and the Office of Information and Reporting Services (IRS) Thursday, June 8, 2023 9:30am-11:00am



# Webinar Format



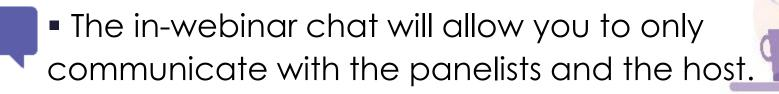
Today's session will be recorded.



Your microphone will be automatically muted.



Your camera will be automatically disabled.





For questions, please email Rita Danis at <u>RDanis@measinc.com</u>. She will reply as soon as she is able.

NYSTEACHS.org



# Housekeeping



NYSTEACHS.org

Assistance Center for Homeless Students

- We will launch poll questions periodically throughout the session and ask you to put your answers in the chat.
- We won't be able to answer questions about specific situations in the chat, but we welcome you to call the Help
   Line to discuss these issues at 800-388-2014.
- The Help Line is open 24 hours a day. Specialists are available from 9:00am – 5:00pm. If you leave a message, you will receive a call by the next business day.
- Following today's webinar, today's recorded session, attachments and Q&As will be posted/accessible.



# Who is in The Room?

#### Are you a...

- New McKinney-Vento Liaison (1<sup>st</sup> Year)
- McKinney-Vento Liaison (2-4 years)
- McKinney-Vento Liaison (5-9 years)
- McKinney-Vento Liaison (10 + years)
- Data Coordinator
- Other School/District Staff

#### Which region are you from?

\* Western

- \* Finger Lakes
- \* Central
- \* Southern Tier
- \* Mohawk Valley

- \* Capital
- \* Hudson Valley
- \* New York City
- \* Long Island
- \* North Country





## **NYSED Office of Information and Reporting Services**

### Office of Information and Reporting Services

- Student Information Repository System (SIRS)
- BEDS Institutional Master File (IMF)
- BEDS Personnel Master File (PMF)
- Violent and Disruptive Incident Reporting (VADIR)
- SEDREF State Education Department Reference File
- Special Education Data Collection (PD series)
- Web Form Data Manager







## **Session Outcomes**



By the end of today's webinar, participants will be able to:

- Identify the importance of collecting data and the types of data sources for students in temporary housing.
- Describe the role of the Office of Information and Reporting Services in the collection of data on students in temporary housing.
- Summarize the data collection and reporting process as it relates to students in temporary housing.





Today's Agenda



Welcome! Who is in The Room?

**?** v

Why Collect Data?

Collected by SIRS

Data Verification Process



L2RPT Reasonableness Report







# Why Collect Data?



Why is it important to collect data on your students experiencing temporary housing?

> Please respond in the chat. (!)



The New York State Technical and Educationa Assistance Center for Homeless Students

# Quick Poll #1



Is there a collaborative process in place between your district's Data Coordinator and the MV Liaison to review data on students experiencing temporary housing?

- A. Yes
- B. No
- C. MV Liaison is the Data Coordinator
- D. Not sure





# Meet with Your Data Coordinator



GOAL 
To monitor

the accuracy of your

Discuss...

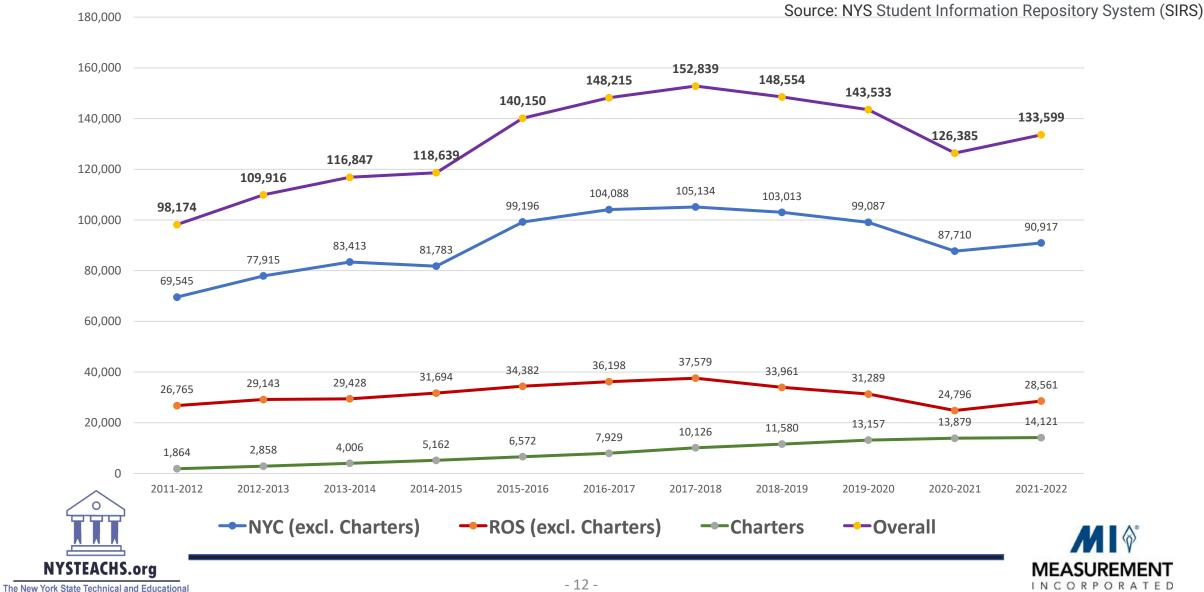
- **How** are homeless data entered into the district's student management system?
- Who is responsible for entering and updating data on student homelessness?
- When to run key reports within the district and verify data for state and federal reporting purposes?



data.



## **Students Experiencing Homelessness in NY (2011-2022)**



## **Public Data on Students**

#### New York State Education Dept Data.nysed.gov

- NYSED's public data site
- Enrollment, English Language Learner, District and School Report Cards, Graduation Rate
- Organized on state, district, and school levels with demographic subcategories including homeless student population
- <u>NYS-TEACHS (NYSED's Technical</u> <u>Assistance Center</u>)
  - Excel files with homeless identification data by LEA

- Comparison of homeless identification with poverty rates
- <u>U.S. Department of Education, EDFacts</u>
   <u>Data</u> (See EDFacts Data Files toward bottom of the page)
  - CSV files with data by LEA
- <u>U.S. Department of Education, ED Data</u> <u>Express</u>
  - Data tool/data visualization site
  - State-level and LEA-level data
- <u>U.S. Department of Education, CSPR</u> <u>Reports</u>
  - PDF files for each state





### What is the Student Information Repository System (SIRS)

#### **SIRS** = **S**tudent Information Repository System

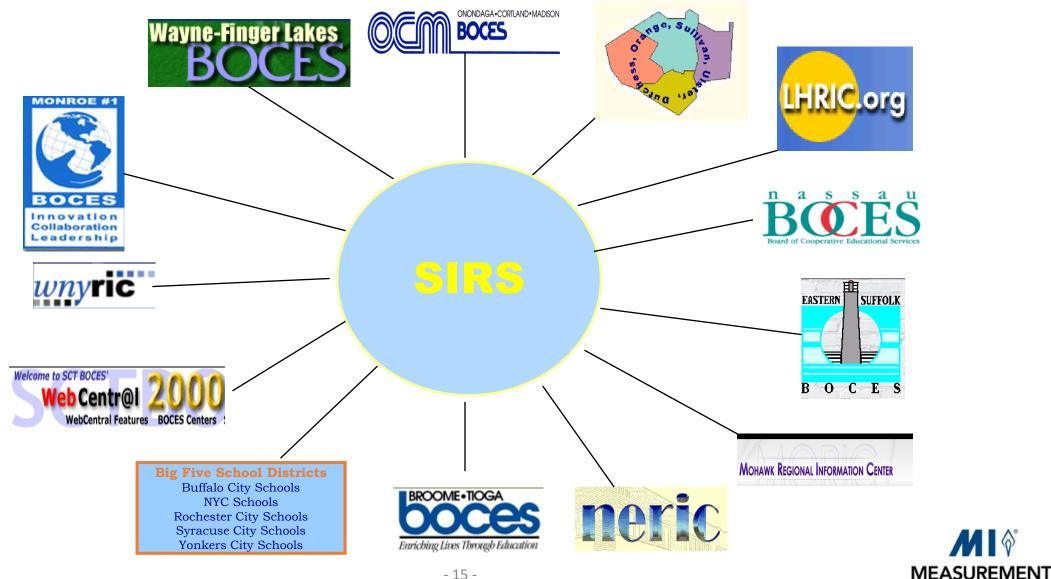
The New York State Student Information Repository System (SIRS) provides a single source of standardized individual student records for analysis at the local, regional, and State levels to improve student performance and to meet State and federal reporting and accountability requirements.

There are multiple data collection points within the SIRS. Most LEAs have local School Management Systems (SMSs) in which they collect student demographic, school enrollment, programs, assessment performance, and other data.





## Student Information Repository System (SIRS)





M

INCORPORATED

## SIRS – PreK – Grade 12 Students

#### Student Demographics

- student name and id,
- gender,
- race/ethnicity,
- date of birth,
- home language,
- indicators for immigrant, neglected or delinquent
- Primary nighttime residence code

#### Enrollment

- starting and ending dates for each school
- the reason enrollment ended (graduated, dropped out, etc.)

#### Programs

- disability classification,
- LEP identification and programs,
- funding sources (Title I,III, X),
- CTE,
- free/reduced lunch,
- universal PreK,
- homeless status
- homeless unaccompanied youth status
- Homeless and served with Title I set-aside funds





## SIRS – PreK – Grade 12 Students

#### Assessment

- NYS assessments (Regents, 3-8 ELA and mathematics, 4 and 8 science)
- NYSAA
- NYSESLAT
- approved alternatives for Regents credit

Special Education

services received

#### Staff Student Course

- start and end dates of course enrollment
- # of actual and intended instructional minutes
- name of teacher providing instruction for students enrolled in courses that end with a NYS assessment

#### Staff

 information about teachers and administrators



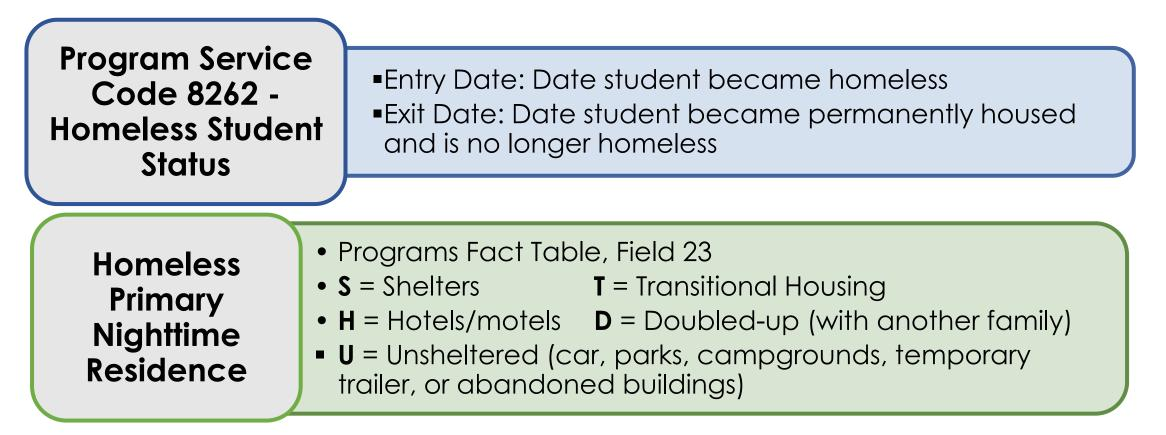


# SIRS Program Codes for Students in Temporary Housing





### SIRS Codes Needed for ALL Students Experiencing Homelessness







### SIRS Codes Needed for Some Students Experiencing Homelessness

Title I Part A: Homeless Student Served with Set- Aside Funds	<ul> <li>Program Service Code 0892</li> <li>Homeless students should receive code if they received services paid for with Title I, Part A set-aside funds</li> </ul>	
Unaccompanied Youth Status	<ul> <li>Program Service Code 8272</li> <li>Not in the physical custody of a parent or legal guardian</li> <li>Homeless under McKinney-Vento</li> </ul>	





## **Data Verification in SIRS**

#### How does a district verify that homeless data are correct?

**L2RPT** (Level 2 Report) is the State Education Department's verification reporting system

#### **Reasonableness Report**

- Shows counts of students reported for programs, demographics, enrollment for two years with difference and rate change to help districts identify reporting errors.
- Homeless status appears under Programs category; Primary Nighttime Residence appears under Demographic category.
- Homeless Unaccompanied Youth status appears under *Programs* category.

**BEDS Day Enrollment Report** shows indicator for students reported with homeless flag on student detail report.







# L2RPT Reasonableness Report





### L2RPT Reasonableness Report

Cognos Viewer - SIRS-401 Reaso	ableness Report	MSHAHEN Log
New York State Educa	ion Department	🔁 Keep this version 🔻 🕨 🖶 🖶 🖶 🖬 👻 📓 🗶 📑 Ar
	asonableness Report a Contained in the Student Information Repository System	
graduates, and the failure to ensure For each report, a student is counte The reports do not replicate account	Finish Finish "red flag" report. The purpose of the report is to identify significant change e between those counts (column C), and the percent change between those changes equal to or greater than 10 and reporting issues known to have carries, a smaller percent change may be significant. Reporting issues known to have carries, a smaller percent change may be significant. Reporting issues known to that LEP students and students with disabilities are correctly coded. In once within a code. If a student is reported with multiple codes, the student is ability logic and should not be used to simulate accountability status determinations.	e counts (column D) of students by various category types aused difficulties in previous years. For smaller districts, a to cause difficulties include the failure to report students e orrect reason for ending enrollment code and diploma cod s counted once for each of those codes.
SIRS-401	- 1 -	

INCORPORATED



SIRS-401 Reasonableness Report - Cognos Viewer - Mozilla Firefox

### L2RPT Reasonableness Report

Demographic Category

Note: Program Code 8262 is viewable in this report.



BM	Coonos V	Viewer -	- SIRS-401	Reasonat	oleness I	Repor
-	Cognoo			Trocasonica		lopoi

#### New York State Education Department



Reasonableness Report

Data Contained in the Student Information Repository System

District Name: School Location:	_		•	T
Category Type:	Student Demographic	•		
Category Subtype:	All SubTypes	•		
				Finish

#### Data Refresh Date:

SubType	Code	Description	Last Year (A)	This Year (B)	Change (C) (B)-(A)	Percent Change (D) ( (C)/(A) )*100
Homeless	01-HL	Homeless	<u>38</u>	<u>26</u>	-12	32%
Homeless	D	Doubled-up (with another family)	<u>24</u>	<u>22</u>	-2	8%
Homeless	н	Hotels/motels	Z	Q	-7	100%
Homeless	s	Shelters	Z	4	-3	43%
Other	MG	Migrant	1	1	0	0%
Other	ND	Neglected or Delinquent	2	3	1	50%

A Reasonableness Report is a data density or "red flag" report. The purpose of the report is to identify significant changes in da (column C), and the percent change between those counts (column D) of students by various category types (i.e., enrollment en

Particular attention should be paid to percent changes equal to or greater than 10 and reporting issues known to have caused d may be significant. Reporting issues known to cause difficulties include the failure to report students eligible to take the NYSESL enrollment code and diploma code for graduates, and the failure to ensure that ELL students and students with disabilities are c

For each report, a student is counted only once within a code. If a student is reported with multiple codes, the student is count



### L2RPT Reasonableness Report

#### Programs Category



#### New York State Education Department

Reasonableness Report Data Contained in the Student Information Repository System

District Name:				•
School Location:			•	
Category Type:	Programs	•		
Category Subtype:	All SubTypes	•		
				Einist

#### Data Refresh Date:

SubType	Code	Description	Last Year (A)	This Year (B)	Change (C) (B)-(A)	Percent Change (D) ( (C)/(A) )*100
Type of Disability	0351	Former Student with a Disability	4	5	1	25%
Type of Disability	SA	School Age Disability	<u>130</u>	<u>128</u>	-2	2%
ELL Eligibility	0231	ELL Eligible	<u>62</u>	<u>83</u>	21	34%
ELL Eligibility	0232	Former ELL Student	Z	<u>15</u>	8	114%
ELL Eligibility	0233	Ever ELL Student	<u>21</u>	<u>32</u>	11	52%
ELL Programs	5676	Transitional Bilingual Education (TBE) Program	2	3	1	50%
ELL Programs	5709	English as a New Language	<u>60</u>	<u>80</u>	20	33%
ESEA	0330	Title I - Part C: Education of Migratory Children	1	1	0	0%
ESEA	0892	Title I- Part A: Homeless Student Serviced with Set-Aside Funds	<u>0</u>	3	3	100%
ESEA	5533		5	Q	-5	100%
ESEA	5720	Title III: Services to Non-Immigrant ELL Students	<u>47</u>	<u>65</u>	18	38%
ESEA	5731	Title III: Language Instruction Immigrant ELL Students	23	<u>17</u>	-6	26%
Other	0198	Poverty - from low-income family	<u>445</u>	<u>421</u>	-24	5%
Other	0220	Eligible for Alternate Assessment	6	<u>6</u>	0	0%





## L2RPT Reasonableness Report – Student Detail

IBM Cognos Viewer - Reasonableness Report - Detail

#### New York State Education Department



Reasonableness Report - Detail Data Contained in the Student Information Repository System

District Name:		Category Type:	Programs
Location Name:		Category SubType:	Other
School Year:	Jun 30, 2019	Selected Subgroup:	Homeless Unaccompanied Youth Status

Date of Data Refresh:

Location	Grade	Student	Student ID	NYSSIS ID	Entry Date	Entry Type		Exit Reason	Date of Birth	Gender	Ethnicity	Entry Date Grade 9	CTE or TPREP	Program Intensity	Diploma	Post Graduate Plan
	12				2018-09-12	8272										
	12				2018-10-04	8272										
	12				2018-07-01	8272										
	12				2018-09-12	8272										
	12				2018-09-06	8272										
	12				2018-10-25	8272										





🔑 Keep this

## L<sub>2</sub>RPT BEDS Enrollment Report

IBM Cognos Viewer - SIRS-313 BEDS Day Enrollment by Location of Enrollment & Student Subgroup

mcodd Log On - 🖌 🛧 About 🖽

👺 Keep this version 🔻 🕨 🦾 🦣 🔛 👻 📠 👻 🚰 Add this report 💌 📐

New York State Education Department



BEDS Day Enrollment Verification Report by Location of Enrollment & Student Subgroup

Data Contained in the Student Information Repository System

School Year: District Name: School Location:	2017-18			•		▼ ▼ Finish												
Reporting Date:		er 04, 2017 (	BEDS Day)	)														
Data Refresh Date:	Jun 2,	2018																
Student Subgroup (accountability sub marked with an as (a)	groups are	Total (PreK-12, UGE, UGS) (b)	Pre- Kinder- garten Half-day (c)	Pre- Kinder- garten Full-day (d)	Kinder- garten Half-day (e)	Kinder- garten Full-day (f)	Grade 2 (h)	Grade 3 (i)	4	Grade 5 (k)	Ungraded Elementary (UGE) (m)	Grade 7 (n)	Grade 8 (o)	Grade 9 (p)	Grade 10 (q)	Grade 11 (r)		Enrollment in HS Grades (u)
Not Migrar	nt																	
Homeless																		
Not Homele						1			(				1		(			
Not in Foster																		
Parent Not in Arm	ed Forces		1															

This report includes counts of students reported in SIRS as enrolled in this school on BEDS day 2017-18. This enrollment count includes enrolled students who reside in this district as well as students who reside in other school districts but are enrolled in this school.

Grade by grade enrollment includes students with Beginning Enrollment codes 0011 Enrollment in building or grade; 0022 Foreign Exchange Student; 5544 Transferred under NCLB Title 1 "School in Improvement Status"; 7000 Transferred under NCLB "Persistently Dangerous School"; 7011 Transferred under NCLB "Victim of a Serious Violent Incident."

Students Enrolled in Location ending in "0666" does not include UPK students in District Operated Classrooms.

Enrollment in HS Grades shown in column (u) includes students in grades 9-12 and ungraded secondary-level students 15 years of age or older during the reporting year. This number is used as the denominator for calculating the dropout, AHSEP, and total noncompleters percentages included on NYS Report Cards. - 2 -



The New York State Technical and Educationa Assistance Center for Homeless Students

(hold CTRL when clicking to open in new tab) Report Documentation



## L2RPT BEDS Enrollment Report – Student Detail

#### IBM Cognos Viewer - SIRS - 313 BEDS DAY Enrollment by Location of Enrollment & Student Subgroup Details

mcodd Log On - 🚹 About 🔢

🔑 Keep this version 🔻	1	1	æ	ß	-	l	-	Add this report 🔻	

District Name/Code: School Location: School Year: 2017-18 Reporting Date: October 04, 2017 (BEDS Day) Data Refresh Date: Jun 2, 2018

5 Day)

Selected Column: Total (PreK-12, UGE, UGS) Student Subgroup: All Students

Student ID (a)	NYSSIS ID (b)	Student (c)	Location Bedscode (d)	Location (e)	District of Residence (f)	District of Residence State ID (g)	Grade (h)	Gender (i)	Ethnicity (j)	Economically Disadvantaged (k)	ELL Eligible (I)	Former ELL (m)	Disability Status (n)	Migrant (0)	Homeless (p)	Enrollment in HS Grades Indicator * (q)	In Foster Care (r)	Parent In Armed Forces (s)
							14	Female	Hispanic or Latino	YES			Multiple Disabilities			Ŷ		
							12	Female	Black or African American							Y		
							09	Female	Multiracial	YES						Y		
							11	Female	White							Y		
							12	Female	White	YES	YES					Y		
							09	Female	White	YES	YES					Y		
							12	Male	Black or African American	YES						Y		
							11	Male	Black or African American	YES						Y		
							12	Male	White				Learning Disability			Y		
							12	Male	White							Y		
							10	Female	Hispanic or Latino							Y		
							12	Male	Hispanic or Latino	YES						Y		
							12	Female	Black or African American	YES	YES					Y		
							10	Male	Black or African American	YES	YES					Y		
							11	Female	Black or African American							Y		





## Quick Poll #2

LEAs receiving McKinney-Vento grants have additional reporting requirements.

A. TrueB. FalseC. Not sure







## **Timeline for Data Reporting**

#### Spring

Verification reports of data reported through SIRS available through L2RPT. Grantee Reports due on August 31, 2023. Summer Data warehouse closes August 18, 2023. No changes to 2022-23 school year records will be accepted after the deadline.

Fall SED sends initial data to US Department of Education. NYS-TEACHS publishes homeless enrollment data.

#### Timeline is subject to change.





## Summary

Data on students experiencing homelessness are collected in the **Student Information Repository System (SIRS)**.



All students experiencing homelessness must receive Program Service Code 8262 and a Primary Nighttime Residence Code. All Unaccompanied Homeless Students receive Program Service Code 8272.

Students served with **Title I**, **Part A set-asides** should receive **Program Service Code 0892**.



Level 2 reports should be run to ensure data accuracy.



The local liaison and Data Coordinator should work together to monitor data and ensure the accuracy of the number of students reported in temporary housing.





# Check for Understanding





# Check for Understanding #1

ALL students identified as homeless must have: (Check All that Apply)

- A. Program Service Code 8262 (Homeless Status)
- B. Primary Nighttime Residence Code
- C. Program Service Code 8272 (Homeless Unaccompanied Youth Status)
- D. Program Service Code 0892 (Served with Title I, Part A set-asides)
- E. All of the above







# Check for Understanding #2

In SIRS, what should the district of residence be for a student identified as homeless?

- A. The student's district of origin
- B. The student's designated district of attendance



- C. The student's district of current location
- D. None leave blank





# Check for Understanding #3

The Level 2 Reasonableness Report may alert your LEA to problems with data entry/management.

A. True

B. False

C. Not sure







# Key Takeaways

## What are some key takeaways about data collection and reporting on students in temporary housing?

Please respond in the chat.









More Information

<u>SIRS Data Entry Guide for Students Experiencing Homelessness</u> (NYS-TEACHS)

SIRS Manual (NYSED's Information and Reporting Services Office)

NCHE Overview of data collection and reporting of federal data

NYSED 2022-23 SIRS Reporting Memo





## **Office of Information and Reporting Services**

- datasupport@nysed.gov
- www.p12.nysed.gov/irs/







## **Technical and Educational Assistance Center**

- Help Line (800-388-2014)
- Website (<u>https://nysteachs.org</u>)
- Web-Based Trainings Next Webinar: Planning your Homeless Education Program Thursday, June 15, 2023 9:30am-11:00am

### **Outreach Materials**

(such as posters and brochures)



Assistance Center for Homeless Students

 For outreach materials, email Ailin Mendoza: <u>amendoza@measinc.com</u>



The New York State Technical and Educational Assistance Center for Homeless Students

